

SRP Series

Surface Reference Pickoff

Description

The Surface Reference Pickoff serves as a simple but versatile sensor for Flow Technology metal gear positive displacement flowmeters. Internally, an oscillating circuit produces a carrier frequency in the pickoff coil. The ferrous gear teeth of a PD flowmeter modulate the amplitude of the carrier. The modulated signal is then filtered and amplified to produce a square-wave pulse. Because there are no magnets to impart drag on the impellers, the PD meter may operate over a wider range and with better linearity than that offered by a traditional magnetic pickoff. The quick-disconnect fitting makes installation and maintenance quick and effortless. Simply screw the sensor body into a Flow Technology PD flowmeter, plug in the cable, and lock firmly in place with a few twists of the connector coupling nut.

Application

Surface Reference Pickoffs are recommended when the desired output signal is a square-wave pulse and a DC supply voltage is available. It is intended for use with VECTOR™, TrickleMeter®, and BL Series (size 00) PD flowmeters. In applications with low viscosity and variable flow rates, the pulse output can be fed to an external linearizer. The pulse can be converted to analog voltage or current signals by an external display, transmitter, or flow computer. When AC-powered, the remote electronics can provide the excitation required for the pickoff. Contact Flow Technology for information on our full range of transmitters for use with this sensor.

Features

- Digital logic instrument compatible
- Easy installation
- NEMA 4 rating
- Up to 450° F (232° C) operating temperatures
- 7–30 VDC operation
- Non-intrusive
- Micro-C® connections
- Stainless steel construction
- FM-approved intrinsically safe version available
- CE certified



Specifications

Supply Voltage 7-30 VDC Supply Current 10 mA **Operating Frequency** 0.5-5 KHz

Output Type

NPN pulse with internal pull-up resistor 0-10 VDC out, reverse polarity protected $V_0 = V_S$ (Supply Tracking) when $V_S \le 10$ VDC

Rise Time Typical: 0.04 μS Maximum: $2.0 \mu S$

Fall Time Typical: Maximum: 0.18 μS 2.0 μS

Temperature Range

Sensor -22° F to +176° F (-30° C to +80° C) up to 450° F available Cable -76° F to $+221^{\circ}$ F (-60° C to $+105^{\circ}$ C)

Approvals FM

CE

IS100-05 only: Intrinsically safe (when used

with intrinsic safety barriers); consult factory for control drawing.

Marked compliant with EMC directive

89/336/EEC (1989) Light Industrial Class I

Maximum Transmitting Distance

Sensor Body

Cable Micro-C® Quick Disconnect

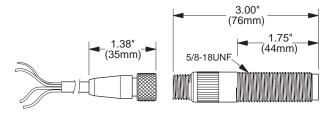
> Plug Shell and Coupling Nut Receptacle Body Insert Material

1,500 feet (457.2 meters) to monitoring instrumentation 303 stainless steel

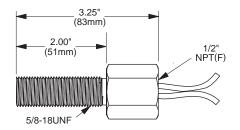
Threaded 5/8-18UNF PVC insulation and jacket

Brass allov 304 stainless steel UL-recognized plastic

Dimensions



SRP-221-QD IS100-05

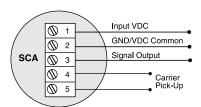


SRP-HT-12-01

Installation

	Red/Black	+7 to +30 VDC Supply
SRP-221-QD	Green	DC Common
IS100-05	Red/White	Square-Wave Signal
	Bare Shield	RFI Shield

SRP-221-36-01	Red	+7 to +30 VDC Supply
	Black	DC Common
	Green	Square-Wave Signal
	Bare Shield	RFI Shield
	Dui o oilloid	TIT I OIIIOIG



Caution: Finger-tighten sensor into meter body.

Ordering

Pickoff

SRP-221-QD Surface Reference Pickoff w/built-in amplifier SRP-221-36-01 Surface Reference Pickoff w/built-in amplifier

w/1/2" NPT (F) conduit connection

and w/36" leads

SRP-HT-MS \dagger High temp. (450° F) SRP (no Amp)

SRP-HT-12-01† High temp. (450° F) SRP w/12" leads (no Amp)

SCA-P-0-C Pre-amplifier and signal conditioner

IS100-05 FM-approved intrinsically safe surface reference

pickoff with built-in amplifier

Cable

725-70-91 12 ft. (3.66 m) cable 725-70-92 50 ft. (15.24 m) cable 725-70-93 100 ft. (30.48 m) cable Key

† Requires SCA-P-0-C amplifier

Specifications are for reference only and are subject to change without notice.

Local Representative:





8930 S. Beck Avenue, Ste 107, Tempe, Arizona 85284 USA Tel: (480) 240-3400 • Fax: (480) 240-3401 • Toll Free: 1-800-528-4225 E-mail: ftimarket@ftimeters.com • Web: www.ftimeters.com